2018 EMPLOYMENT REPORT



MESSAGE FROM IVEY CAREER MANAGEMENT

Congratulations to the Ivey HBA classes of 2018 and 2019!

Our HBA graduates achieved 96% placement across a variety of roles, industries, firms and locations, indicating another successful year.

With half of the 2018 class placing in the Consulting and Finance sectors, these industries continue to hold a strong level of interest for our students. In addition, Ivey students continue to seek out diverse and niche roles that align not only with their interests, but with the community impact, initiative and innovation they want to create. Despite shifts in the business landscape year over year, we continue to see somewhat consistent placement in industries like Consumer Packaged Goods, Technology, Accounting, Telecommunications, Food Services and Retail. As always, we are excited to see this class' progression over the next few years as they transition to alumni and become the business world's newest leaders.

For the Class of 2019, 96% of the class received at least one summer job offer. These internships are an opportunity for students to apply the learnings from their first year of HBA and experience a new corporate role as a stepping stone to a potential career. Internships continue to be a valuable avenue for both students and organizations to assess fit over a shorter time frame. This resulted in 32% of the graduating class of 2018 translating their summer employment to a full-time role within the same organization.

As always, our active network of more than 25,000 alumni and 450 corporate partners played a central roles in our students' success. These results would not be possible without the organizations and alumni who not only trust us with their recruitment efforts, but share market insights that help drive our students' success. Thank you to all of them for their support and confidence in Ivey talent - we look forward to another great year ahead..

Sincerely,

Taryn Cherman

Jaza Cheman

Director, HBA/MSc Career Management Ivey Business School

HBA BY THE NUMBERS Class of 2018

96%

Of those seeking, received an offer by September 30, based on a 92% reporting rate

\$70,393

Average salary (includes: base salary, signing bonus, and other guaranteed compensation)

32%

of students accepted a fulltime offer from their previous summer employer

CLASS OF 2018 AT A GLANCE

Demographics



594

Total Students in Class



39%

Percent Women



7%

Percent Non-Canadian*



20%

Pursue Dual Degrees



3

Months to 96% Employment



33

Industries where graduates work



69%

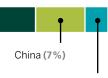
School-Facilitated Job Offers

*as defined by Citizenship

Citizenship by Geography

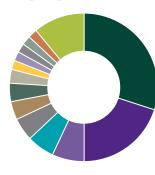
Canada **(90%)**

Other Include: India, Iran (Islamic Republic of), Iraq, Israel, Italy, Korea, (Republic of), Nigeria, Pakistan, Russian Federation, Switzerland, United Kingdom, United States.



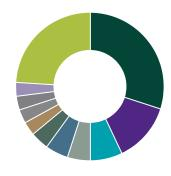
Other (3%)

Distribution of Industries where HBA Class of 2018 is going



- Financial Institution (30%)
- Consulting (21%)
- Accounting (7%)
- Technology (6%)
- Telecommunications/ Communications (5%)
- Restaurant/Food Services (4%)
- Wholesale/Retail (4%)
- Consumer Packaged Goods (5%)
- Charities/Not-for-Profit (2%)
- Manufacturing (2%)
- Real Estate/Property (2%)
- Education (2%)
- Marketing/PR/Advertising (2%)
- Other (8%)

Distribution of Industries of our 26,000+ alumni worldwide



- Financial Services (30%)
- Consulting (13%)
- Information Technology (7%)
- Education (5%)
- Biotech/Healthcare/Pharma (5%)
- Wholesale/Retail (4%)
- Food/Drink/Tobacco (3%)
- Real Estate/Property (3%)
- Telecommunications/ Communications (3%)
- Manufacturing (3%)
- Other (24%)

RECRUITING AT THE IVEY BUSINESS SCHOOL

2018 Graduates Compensation Summary* Source of Offer

Base Salary		
% Receiving	Median	Range
100%	\$62,000	\$10,000 - \$156,000
Signing Bonus		
% Receiving	Median	Range
44%	\$5,000	\$800 - \$29,000
Other Guarante	ed Compensatic	n
% Receiving	Median	Range
15%	\$6,000	\$300 - \$100,000

*Data reflects students who reported compensation and does not include students returning to a previous employer for a role to which they did not need to apply or students who are starting their own business

<u> </u>	69%
Career Management Posting	28%
Summer Internships	32%
Networking (with Alumni and Corporate Partners)	5%
Alumni/Classmate/Faculty Referrals	3%
Other	1%
Graduate-Facilitated	18%
Networking (outside School)	13%
Internet, Company Websites, Executive Search Firms and Newspaper Posting	5%
Other	13%

^{*}School-Facilitated Other - Law School Recruiting

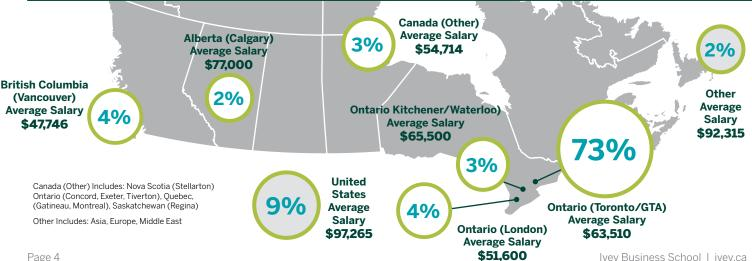
Companies that posted jobs to the Ivey HBA Class of 2018

Companies our HBA 2018 students signed with

Number of students pursuing Entrepreneurship

HBAs returning to their summer employer

Offers Accepted by Geography



Page 4

COMPENSATION BY INDUSTRY

HBA Class of 2018

Base salary ranged from 10,000 - 156,000, with a median salary of 62,000 and where other compensation was offered, it ranged from 500 - 105,000

		BASE SALARY		OTHER COMPENSATION		
INDUSTRY	%	RANGE \$	MEDIAN \$	%	RANGE \$	MEDIAN \$
Accounting	7%	20,000 - 58,000	48,000	13%	1,300 - 6,300	3,000
Charities/Not-for-Profit	2%	40,000 - 50,000	46,500	Not Enough Data*		
Consulting	21%	27,000 - 100,000	68,000	70%	500 - 25,000	5,000
Consumer Packaged Goods	5%	43,000 - 72,000	62,000	52%	1,200 - 10,000	5,000
Education	2%	40,500 - 72,000	65,000	Not Enough Data*		
Financial Institution	30%	10,000 - 140,000	80,000	22%	800 - 105,000	10,000
Manufacturing	2%	22,615 - 67,500	63,000	Not Enough Data*		
Marketing/PR/Advertising	2%	39,996 - 145,000	50,000	Not Enough Data*		
Real Estate/Property	2%	40,000 - 120,000	65,000	Not Enough Data*		
Restaurant/Food Services	4%	42,000 - 60,000	60,000	82%	7,000 - 12,500	7,500
Technology	6%	15,621 - 156,000	55,500	44%	2,100 - 31,000	5,000
Telecommunications/ Communications	5%	55,000 - 72,500	60,000	75%	1,000 - 10,900	1,700
Wholesale/Retail	4%	34,000 - 65,000	50,000	Not Enough Data*		
Other	8%	27,000 - 140,000	68,000	60%	500 - 25,000	5,000

Given Ivey's commitment to privacy when collecting student data, the industries contained within 'Other' include less than 1% and/or less than 3 graduates, of the graduating class in the following industries: Aerospace, Agribusiness, Construction, Charities/Non-Profit, Distribution/Production, Education, Electricity/Gas/Water, Entertainment, Government, Healthcare, Manufacturing, Petroleum/Energy, Pharmaceuticals/Medical, Public Administration/Regulatory, Tourism/Leisure

^{*}This denotes either not enough data to sustain anonymity and/or no data was provided

COMPENSATION BY FUNCTION

HBA Class of 2018

Base salary ranged from 10,000 - 156,000, with a median salary of 62,000 and where other compensation was offered, it ranged from 500 - 105,000

		BASE SALARY		OTHER COMPENSATION		
FUNCTION	%	RANGE \$	MEDIAN \$	%	RANGE \$	MEDIAN \$
Accounting	9%	20,000 - 58,000	48,000	13%	1,300 - 6,300	3,000
Business Development/ Corporate Development	4%	39,996 - 140,000	52,500	Not Enough Data*		
Consulting/Corporate Strategy	22%	27,000 - 100,000	68,000	70%	500 - 25,000	5,000
Finance - Asset Management	3%	11,400 - 140,000	65,000	33%	4,550 - 40,000	9,475
Finance - Private Equity/ Venture Capital	2%	65,000 - 100,000	85,000	Not Enough Data*		
Finance - Wholesale Banking/ Capital Markets	17%	10,000 - 120,000	85,000	79%	800 - 80,000	12,500
Information Technology	2%	46,500 - 100,000	65,000	Not Enough Data*		
Internal Corporate Finance	3%	45,000 - 70,000	63,500	44%	4,000 - 10,000	6,290
Leadership Development Program	11%	50,000 - 85,000	60,000	71%	1,000 - 12,500	7,250
Marketing	6%	15,621 - 156,000	53,000	31%	500 - 13,000	5,000
Operations	2%	34,000 - 60,000	47,500	Not Enough Data*		
Research and Development/ Product Development	3%	40,500 - 70,000	67,500	Not Enough Data*		
Sales	5%	22,615 - 145,000	52,500	55%	1,200 - 18,000	5,000
Other	11%	36,000 - 120,000	62,300	33%	4,000 - 10,000	5,500

Given Ivey's commitment to privacy when collecting student data, the functions contained within 'Other' include less than 1% and/or less than 3 graduates, of the graduating class in the following functions: Communications/Public Relations, Engineering, Finance - Commercial Banking, Finance - Corporate Office, Finance - Other, Finance - Real Estate, Human Resources, Law, Legal, Other, Project Management

^{*}This denotes either not enough data to sustain anonymity and/or no data was provided

SUMMER INTERNSHIP CLASS OF 2019 EMPLOYMENT

Class of 2019
Summer employment at a glance

96%

Of those seeking received an offer based on a 98% reporting rate

\$1,034

Average weekly base salary

Companies Providing Summer Internships by Size:



- 1-50 employees (23%)
- 51-200 employees (8%)
- 201-500 employees (3%)
- 501-1000 employees (10%)
- 1001-5000 employees (18%)
- 5001-10,000 employees (5%)
- 10,000+ employees (33%)

274

Number of companies posting summer roles to the HBA Class of 2019

292

Number of companies HBA 2019 students signed with

545

Number of HBA 2019 students accepting positions with summer employers they had not worked with before their HBA studies

Demographics



601

Total Students in Class



43%

Percent Women



7%

Percent Non-Canadian*



27

Different functions that the students summered in



32

Different industries that the students summered in



53%

School-Facilitated Job Offers

*as defined by Citizenship

SUMMER INTERNSHIP CLASS OF 2019 JOB OFFERS

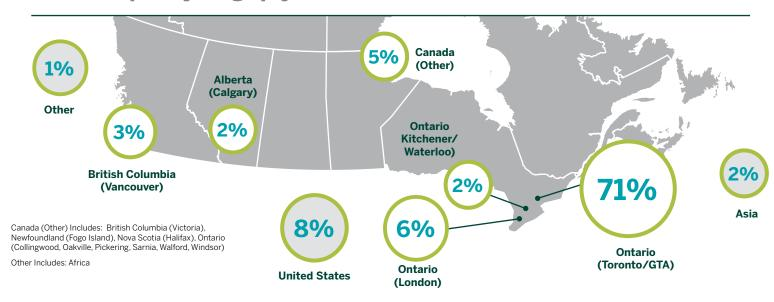
Source of Opportunity

School-Facilitated	53%
Career Management Posting	44%
Networking (with Alumni and Corporate Partners)	4%
Alumni/Classmate/Faculty Referrals	5%
Graduate-Facilitated	28%
Networking (outside School)	15%
Graduate facilitated - Previous Employer	5%
Internet, Company Websites, Executive Search Firms and Newspaper Posting	6%
Graduate facilitated - Pre-Ivey	2%
Other	19%

Salary by Geography

Location	Average Weekly Salary (\$)
Asia	Not Enough Data*
Canada - Alberta (Calgary)	1,333
Canada - British Columbia (Vancouver)	950
Canada - Ontario (Kitchener/Waterloo)	795
Canada - Ontario (London)	729
Canada - Ontario (Toronto/GTA)	944
Canada (Other)	749
United States	2,070
Other	720

Offers Accepted by Geography



SUMMER EMPLOYMENT COMPENSATION (BY INDUSTRY)

		BASE WEEKLY SALARY		
INDUSTRY	%	RANGE \$	MEDIAN \$	
Accounting	7%	600 - 860	785	
Consulting	9%	250 - 3,000	1077	
Consumer Packaged Goods	5%	638 - 1,151	862	
Education	2%	Not Enough Data*		
Entertainment	2%	500 - 720 625		
Financial Institution	39%	250 - 3,000	1,000	
Healthcare	2%	600 - 800	660	
Marketing/PR/Advertising	3%	260 - 640	569	
Real Estate/Property	3%	525 - 1,250	620	
Restaurant/Food Services	3%	600 - 800	800	
Technology	7%	250 - 3,270	880	
Telecommunications/Communications	5%	208 - 1,040	975	
Other	13%	150 - 2,980	748	

Given Ivey's commitment to privacy when collecting student data, the industries contained within 'Other' include less than 1% and/or less than 3 graduates, of the graduating class in the following industries: Aerospace, Biotechnology, Charities/Not-for-Profit, Construction, Distribution/Transport, Engineering, Environmental, Executive Search, Government, Legal, Manufacturing, Metals/Mining, Not For Profit, Other, Petroleum/Energy, Pharmaceuticals/Medical, Public Admin/Regulatory, Timber/Paper/Packaging, Tourism/Leisure, Wholesale/Retail.

^{*} This denotes either not enough data to sustain anonymity and/or no data was provided

SUMMER EMPLOYMENT COMPENSATION (BYFUNCTION)

		BASE WEEKLY SALARY		
FUNCTION	%	RANGE \$	MEDIAN \$	
Accounting	8%	300 - 880	785	
Business Development/Corporate Development	6%	150 - 962	675	
Communications/Public Relations	2%	525 - 825	678	
Consulting/Corporate Strategy	12%	250 - 3,000	1,000	
Finance - Asset Management	6%	250 - 938	784	
Finance - Corporate Office	4%	480 - 2,600	780	
Finance - Private Equity/Venture Capital	5%	560 - 2,231	920	
Finance - Real Estate	2%	595 - 1,500	750	
Finance - Wholesale Banking/Capital Markets (Includes, Corporate Banking, Investment Banking, Sales and Trading, Equity Research and Risk Management)	16%	550 - 3,000	1,751	
Information Technology	3%	625 - 3,270	1,362	
Internal Corporate Finance	4%	250 - 1,200	665	
Leadership Development/Rotational Program	4%	208 - 1,040	910	
Marketing	10%	260 - 1,500	788	
Operations	6%	273 - 1,040	750	
Research and Development/Product Development	4%	500 - 2,980	750	
Sales	4%	525 - 1,151	821	
Other	4%	360 - 1,000	800	

Given Ivey's commitment to privacy when collecting student data, the functions contained within 'Other' include less than 1% and/or less than 3 graduates, of the graduating class in the following functions: Engineering, Entrepreneurship, Finance - Commercial Banking, Finance - Retail Banking, Legal, Other, Project Management.

^{*} This denotes either not enough data to sustain anonymity and/or no data was provided

RECRUITING COMPANIES

(SUMMER AND FULL-TIME)

Below is a list of companies who engaged with Ivey's HBA students this year through networking, formal postings, and/ or on-campus recruiting. Those denoted with (*) hired an Ivey HBA student or graduate. The bolding recognizes the top hiring firms for the HBA class of 2018 and 2019.

180 Smoke*

3M Canada Company*

4PX Worldwide Express*

A.T. Kearney*

Accenture*

Accompass*

Accurate (Peel) Appraisals Inc

Achievers

ACR Alpine Capital Research

Advanced Analytics and Research Lab*

advertience*

Aga Khan Trust for Culture*

Agentis Capital*

AGF Management Ltd.*

Aion

Air Canada*

Akler, Browning, Frimet, & Landzberg*

Alan White Furnishings Co.*

AlayaCare

Alberta College of Art & Design*

Alberta Investment Management Corporation / AIMCo.*

Alliance Professional Home Comfort*

Allied Properties REIT

Alltech Inc.*

AltaGas Ltd.*

Alvarez & Marsal*

Amazon.com*

American Express Canada*

American Income Life Insurance Company*

America's Best Wings & Kabob*

Anson Funds Management I P*

Appficiency Inc.*

AquaMobile

Arbor Memorial Services Inc*

Arcadia*

Ares Management*

Aritzia*

Armstrong Milling

Armstrong Partnership LP

Aryeh Capital Management

Askuity

AST Trust Company*

Atlantic-Pacific Capital*

Atlas Advisors LLC

Autodata Solutions*

Avante Logixx*

Avison Young Commercial Real Estate

Aviva Canada

Bain & Company Canada

Bank Hapoalim*

Bank of America-Merrill Lynch Canada*

Bank of Canada

Bank of China*

Banyan Software*

Barclays*

Baskin Wealth Management

Battery Mineral Resources*

Bayer Inc.*

BC Child Care Owners Association*

BC Securities Commission

BDO Canada*

Behaviour*

Belgrove Capital Inc.*

Bell Canada Enterprises*

Ben Graham Centre for Value Investing*

Berg Capital Inc.*

Best Buy Canada Ltd.*

big river technologies inc

Birch Hill Equity Partners*

Bitcoin Bay Corp*

BlackBerry*

Blackhawk Network

Blair Franklin Capital

Partners*

Blue Apron*
Blue J Legal*

bluedot

BMO Financial Group*

Bonnieheath Estate Lavender & Winery*

Borrowell

BOS Innovations Inc.*

Bridgeable

British Columbia Investment Management Corporation (bcIMC)*

Brookfield Capital Partners

Brookfield Global Integrated Solutions*

Brookfield Renewable Energy Group

Bruce Power*

Burgundy Asset Management

Burlington Economic
Development Corporation

Business Development Bank of Canada (BDC)*

C100*

CAAT Pension Plan

Cadillac Fairview Corporation Ltd.*

Cambria

Cambridge Global Payments*

Cameron Stephens Mortgage Capital Ltd.

Camp Wahanowin*

Canaccord Genuity Corp.

Canada Bread Company*

Canada Pension Plan Investment Board (CPPIB)*

Canada Post

Canadian Coalition for Good Governance (CCGG)

Canadian Coast Guard*

Canadian Hearing Society

Canadian Nuclear Laboratories

Canadian Pacific Railway (CPR)

Canadian Pharmaceutical Distribution Network*

Canadian Shield Capital*

Canadian Tire Corporation, Limited*

Canalyst*

Capco*

Capital One

CardSwap*

Cargill

Carpedia International Ltd.*

Carrot Insights*

Cascadia Partners

CBRE Caledon Capital Management Inc.*

CCC Investment Banking*

Cegid Inc.

Celestica Inc.*

Ceridian Canada Ltd.*

CFO₂

CGI Group Inc.*

Charity Intelligence Canada*

CHEP Canada Inc.*

Choice Hotels Canada*

Chubb Insurance Company of Canada

CIBC Bank*

Cidel*

Cineplex

Cintas

Cisco Systems, Inc.*

Citi*

Clearbanc*

Clearwater Fine Foods Inc.*

Coca-Cola Canada

CognisantMD*

Colliers International*

Collingwood Trampoline*

Compass Group Canada*

Concert Realty Services Ltd.

Constellation Software Inc.*

Convergence

Cormark Securities

Cornerstone Research*

Corporate Consultants

Corus Entertainment

Cossette Communication

Group*

Coty Inc.*

CPP Investment Board

Craigavon Enterprises*

Creative Labs Co*

Credit Suisse*

Crestpoint Real Estate Investments Ltd.*

Crombie REIT*

CrowdChange

Crowe Soberman*

Crown Capital Partners

CryptoOracle, LLP*

Cushman & Wakefield Inc.*

CWD

DAC Group*

Daoust Vukovich LLP*

Davies Ward Phillips & Vineberg LLP*

DBRS*

Dealer FX

Delaney Capital Management

Ltd.

Dell EMC*

Deloitte.*

dentalcorp*

Desa Global Leadership Inc.

Desautels Capital Management*

Desjardins Group

Devencore

Dhandho Partners*

DHX Media*

Diallog Telecommunications

Digital Finance Institute*

Distinctive Advisors Inc.*

DocBox*

Dodds Garage Door Systems

Donville Kent Asset Management*

DoseBiome*

DoUknow*

Dr. Peter AIDS Foundation*

Drop*

Dropbox Inc.*

DSV Global Transports and Logistics*

DW Healthcare Partners*

DX Financial (Canada) Ltd*

ECN Capital*

Ecobee*

Ecopia Tech*

Education for Better Living Organization (EBLI)*

Edward International

Academy

Edward Jones

Eight Capital

Electronic Arts Inc.

Element6 Solutions*

Elevate*

EllisDon Corporation*

Embassy of Canada*

Emco Limited*

Encana Corporation*

Enterprise Rent-A-Car*

Epona Group*

Equilease*

Equitable Bank*

EquitySim

eSight Eyewear*

Evercore Partners*

Everipedia, Inc.*

Examine.com*

Execusource Intl.

Exeter BIA*

Expedia*

Extract Capital

ExxonMobile Canada

EY*

Factinate

FactSet*

Fahrenheit 212*

Farber Tax Solutions*

Fazzari Valuations Inc*

FCA Insurance Brokers*

Fendi

Fidelity Investments Canada

Limited*

Fiera Capital*

Financial Technology

Partners*

Fintros

Fio Corporation

FirePower Capital*

Firma Foreign Exchange

Corporation*

First Derivatives

FIS Holdings Ltd*

Flexiti Financial*

FlyEasy Software* Fogler Rubinoff LLP*

Forma Ai*

Format

Fort Capital Partners

Forum Equity Partners

Foundation Markets Inc*

Frank And Oak*

FRANK Content Inc.*

Freedom 55

Freshii*

Frontier Merchant Capital

Group*

Fusion Retail Analytics*

Gale Partners*

Galliant Advisors LP

Gannett Fleming Inc*

Garrison Health Advisory

Services Gay Lea Foods*

Gelenk Networks Inc*

General Dynamics Land Systems - Canada*

General Electric (GE) Canada

General Mills*

Generis*

Georgette Packaging

Georgian Bay Spirit Co.

Georgian Partners Inc*

Giampaolo Group of

Companies Gilga*

GlaxoSmithKline Inc

Global Golf Advisors

GlobeWyze*

Gluskin Sheff & Associates

Inc.*

Goldcorp Inc.*

Goldman Sachs*

Golf Canada GoNetwork Ltd.*

Good & Well

Goodlife Fitness Clubs

Goodwill Industries*

Google*

Government of Canada*

Government of Saskatchewan*

Graham Scott Enns LLP

Grant Thornton LLP*

Gravitas Financial Inc.

Grayes

Great-West Life

Green Acre Capital*

Greenhill & Co.*

Greenland Group Canada*

GreenScience Technologies

Inc.*

Greystone Managed Investments Inc.*

Groundlayer Capital Inc.

GrowSumo*

GWL Realty Advisors Inc.*

GWN Events*

HackerYou

Hadley Family Office*

Haier Group*

Haitong Securities*

Hamilton Road Area Business Association*

Hansen Industries Ltd*

HaulerAds*

Headwater Equity Partners*

Hedgeford and Berkley*

HFG CHINA

HGC Investment Management

High Commission of Canada in Australia

Hiku

HollisWealth

Holstein Canada

Home Depot

Homestead Land Holdings

Limited*

Hootsuite*

Hotspex

Houlihan Lokey*

HRC Retail Advisory

HSBC*

Huaxia Bank*

Huayu International Corporation*

Hubdoc*

Hudson's Bay Company (HBC)*

Hugessen Consulting Inc.*

Humber River Hospital Foundation*

Huron Consulting Group

Hydro One Networks

Hydrostor

IBM Canada Ltd.*

iFRE*

IG Wealth Management*

IMAX Corporation Inc.*

Impact Capitalyst Inc.*

Imperial Tobacco Canada

In the Funnel

Indspire

Influitive*

INFOR Financial Group Inc*

Info-Tech Research Group Inc.

Infrastructure Ontario*

In-lite Design Corporation*

Institutional Mortgage Capital*

Intact Financial Corporation*

Intellitix

Intentional Capital

Interact China

International Service Contractors*

Inventory Management Analysis LTD*

Invesco

Invictus Analytics and

Strategy*

iPrice Group Sdn Bhd

IQVIA (formerly IMS Health)

Iron Mountain*

Irregular Entertainment*

Itelligence*

Ivanhoe Cambridge

Ivey Business School*

J.D. Irving, Limited*

J.P. Morgan*

Jack.Org*

Jackman

James Abbott, CPA & Associates*

Janet David & Associates Inc.

JET Programme*

Johnson & Johnson Canada*

Jonas Software

Jones Lang LaSalle Limited*

JRP Employee Benefit Solutions

KBS Agency

Kee Human Resources

Keurig Canada

KGK Science Inc.

KIK Custom Products Inc.

Kingsdale Advisors

Kinross Gold Corporation*

KIT Recruitment

Klass Capital

Klick Inc.

Konrad Group

Korn Ferry Futurestep

KPMG*

Kraft Berger LLP*

Kuehne + Nagel

Labatt Breweries of Canada*

Lazard Canada

League Inc.

LEAP: The Centre for Social

Impact

Left Lane Associates

Lendified*

Leonard Green & Partners*

Level5 Strategy Group*

limelight

LinkedIn.com

Loblaw Companies Limited*

London Cross Cultural Learner Centre (CCLC)*

London District Catholic School Board*

London Life Insurance Company*

Longview Asset Management Itd.

Loopio Inc.

L'Oréal Canada Inc.*

Lowe's

LoyaltyOne

lululemon athletica

Luminato*

Lux Equity

Lynx Equity Limited*

M2T Collective*

Macdonald Sager Manis LLP*

MacPhie*

Macquarie Group Limited*

Makeship

Manulife Financial*

Maple Diversity Communications*

Maple Leaf Foods Inc.*

Maple Leaf Sports and Entertainment Ltd.*

Maple*

Marlin Spring*

Mars Canada Inc.

MaRS Discovery District*

Mass Minority*

MasterCard Advisors*

Mattamy Homes Limited*

Mavencare

Mawer

Maxit Capital

McKinsey & Company*

Meals on Wheels London*

Medcan

Media Experts*

Mercedes-Benz

Mercer*

MFS Investment Management

Microsoft Canada Co.*

Mikutech

Products*

Millar Western Forest

Mingo Health

MINISO Canada*

Minto Properties*

MLG Blockchain Consulting*

MNP LLP*

Mobials Inc.*

Mobile Klinik*

MOD Developments*

Moelis & Company*

Molson Coors Brewing Co.*

Mondelez International

Moneris Solutions Corp.*

Moosehead Breweries

Limited*

Morgan Stanley*

Morneau Shepell

Mosaic Sales Solutions*

Mount Sinai Hospital*

MRCSSI*

Munich RE*

N.S. Retisnas Professional Corporation

Napier Park Global Capital

National Bank of Canada*

National Defence and the Canadian Armed Forces*

NATIONAL Public Relation Inc.

Nest Wealth

Nestle Canada Inc.*

Network for Business Sustainability*

Newmark Knight Frank Devencore*

NewPoint Capital Partners Inc.*

NiceJob

Nielsen

NIKU Farms

Noah Holdings*

Noble Group*

Noodletown Translations*

Northland Power

Novantas Inc.*

Nuco

Nudestix Inc

Nvidia*

NXTSENS Microsystems Inc.*

Oates Sports Group*

OKO Group*

Old Tomorrow Ltd.*

Oliver Wyman*

Omatic Software

OMERS*

OneClass

Ontario Ministry of Health and Long-Term Care*

Ontario Teachers' Pension Plan (OTPP)*

OpalCap Partners

Open Farm Inc.*

OPENCARE

OPTrust*

Orbis Investment Management Ltd

Origin House*

Origin Merchant Partners*

Osler, Hoskin & Harcourt LLP*

Osprey Capital Partners Inc

Oxford Properties Group Inc.*

Parallax Development Corporation*

Parks Canada*

PartnerRe Ltd.*

PCL Constructors Inc.*

PepsiCo Canada ULC*

Pharmascience Inc.*

Pillar Nonprofit Network

Plan Group Inc.*

Planswell*

Platterz*

Pluck Tea Inc.

Plug and Play Tech Center*

PNC Financial Services*

PocketHealth

Point72*

Polar Asset Management*

Polaris Transportation Group

Polychain Capital

Polymath*

Porter Airlines

PrecisionBit*

Procter & Gamble Inc.*

Project: Human City*

Propel Entrepreneurship

Centre*

Properly

Property Passbook*

PSP Investments*

Public Health Agency of Canada*

Public Inc.

Pulse Q&A*

Purpose Investments*

PwC*

Qatalyst Partners*

QuadReal Property Group*

Qualtech Seating Systems*

Quarterback Transportation

R2 Investments*

Race Roster Canada*

Radin Capital Partners*

Rajni Tekriwal Law*

Raymond James Ltd.*

RBC Financial Group*

Realstar Management

Reckitt Benckiser Pharmaceuticals*

Red Brick Properties*

Reliance Home Comfort

Resolver Inc.*

Restaurant Brands International (RBI)*

Retail Ready Foods Inc.*

Reunion

Reynolds and Reynolds (Canada) Ltd.

RFA Capital Partners*

Rhapsody Property Management Services

Richardson GMP Ltd.*

RioCan Management Inc.*

Robins Appleby LLP*

Rogers Communications Inc.*

Roland Berger

Rothschild & Co*

Russell Square Partners

Ryerson Inc.

S&P Global Market Intelligence*

Salesforce*

Sansin Corporation*

SAP Canada Inc.*

SAS Canada

Satov*

Shanghai Milestone Asset

Security ONE Alarm Systems

Management*

Selling Solutions Inc.

Shiplake Properties

Saturn Power Inc.*

Scotiabank*

Scout Talent*

Scouts Canada

Seed Capital*

Shoppers Drug Mart Inc.*

Shorefast Foundation*

Shyft Network*

Silver Lake Partners*

Sinai Health System

Skylight Tools

Slate Asset Management

Solaris*

Southcott Strategy*

Specialisterne Canada

Spin Master Ltd.*

SRCO Professional Corporation*

Ssense*

St. Paraskevea Orthodox

Charity*

Stack'd Consulting Inc.

Stalco Inc

Stanton House

Staples Canada

Starlight Investments*

StarTech.com*

Stikeman Elliott LLP*

Stonepeak Infrastructue Partners*

Strategic Insight

Stratx*

Sun Life Financial*

Tailwind Capital*

Tangerine*

TD Bank Financial Group*

Tealeaves*

Tech Trading Academy*

TechAlliance of Southwestern Ontario

TELUS*

Tennis Canada*

tentree*

Teranga Gold Corporation*

Terrestrial Energy*

The Bagg Group

The Boston Consulting Group*

The BrandLab Inc*

The Canadian Hearing Society*

The Corporate Yogi

The Faktori*

The Fifteen Group

The Forex Family*

The Girly Book Club

The Hershey Company

The Hong Kong and Shanghai Hotels Group*

The June Motel

The Kraft Heinz Company*

The Lavin Agency

The Lightning Group*

The Loop Agency

The Marquee Group

The Sorbara Group of Companies*

The Upside Foundation of Canada*

Throughline Strategy*

TJX Canada/Winners Merchants International L.P.

Top Hat

TorQuest Partners

Township of Warwick

Toys R Us (Canada) Ltd.*

Transition Advisory Partners*

Transnomis Solutions

Transplace

Transport Canada*

Trez Capital Corporation*

Triage.com*

Tricor Pacific Founders Capital

Trindent Consulting

Triovest

Triple M Metal LP*

Trudell Medical International

True North Corp.*

Tulip

TurnKey*

Turtle Creek Asset Management

Tutor Doctor

Uber

UBS*

Ulula*

Umapped

Unilever Canada*

Union Square Advisors*

United Nations*

Universal Music Group*

Universe

University of British Columbia

University of Colorado

Boulder*

Valitas Capital Partners Inc.*

VaynerMedia*

Venngo

Venture for Canada*

Venture Steel*

Veritas Communications*

Verstra Ventures

Vertu Capital

VetStrategy*

VGH & UBC Hospital

Foundation*

Via On-Demand Transit

VIA Rail Canada Inc.*

Viacom*

Vidyard*

Vlaad and Company*

Volaris Software Group

Volkswagen Group Canada

W Beijing Change*

Walmart Canada Corp.*

Warwick Township*

Wasserman Media Group

Waterfront Toronto*

Wayfair

Wealthsimple Inc.

Well.ca*

Wells Fargo*

Westbank Projects Corp.*

Western University*

Weston Foods Canada Inc.

Westwood Holdings Group*

Wheels Group Shared

Services

Whitecap Venture Partners*

Whitehorse Liquidity Partners

William M. Mercer Limited*

Willis Towers Watson*

Wireless DNA Inc.*

Women in Capital Markets

Woodbourne Canada Management, Inc.*

Workday*

Workplace Safety & Insurance Board (WSIB)*

World Wide Logistics Inc

WSP in Canada*

YMCA GTA

Yorkdale Partners*

Yorkville Asset Management*

Yuser*

ZLC Financial*

ZoomerMedia Limited*

ZS Associates*